

ORANGE UNIFIED SCHOOL DISTRICT

Academic Achievement Summary 2009

Educational Services

Board Report

September 24, 2009



AGENDA

California Standards Tests (CST) Results

- Spring 2009
- 5-year comparison

State Accountability: Academic Performance Index (API) Scores

Top performing schools

Federal Accountability: Adequate Yearly Progress (AYP)

- AYP Targets
- OUSD Performance

Conclusions



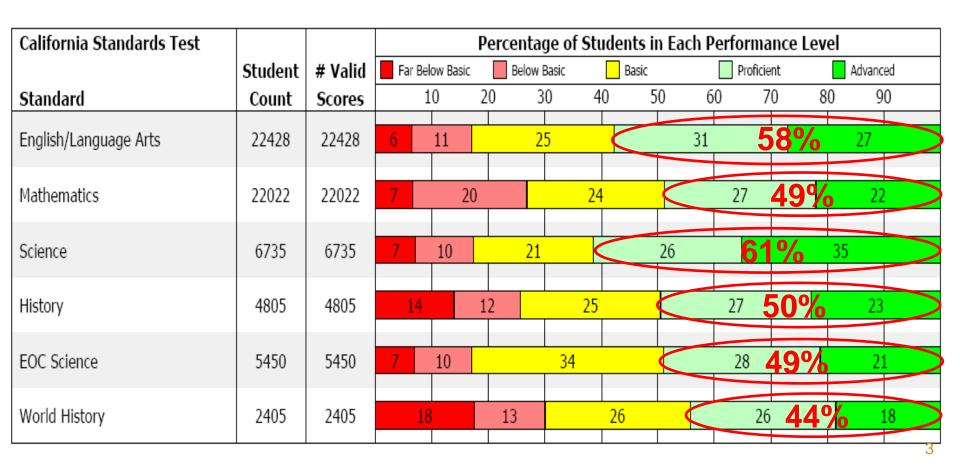
CALIFORNIA STANDARDS TESTS RESULTS

AN OVERVIEW OF THE DISTRICT

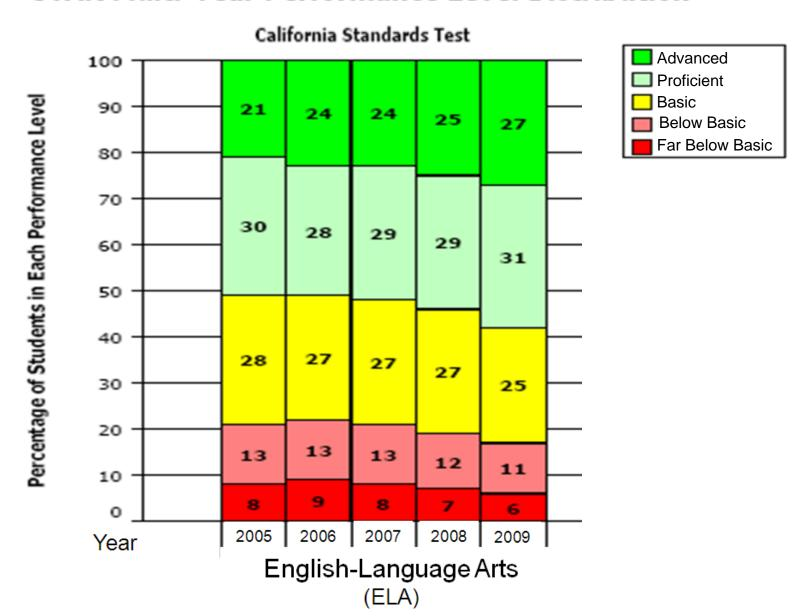
STAR 2009 Group Performance

Orange Unified All Grades

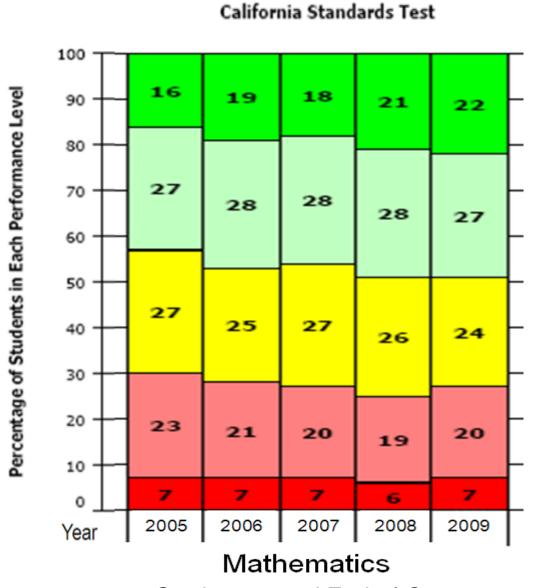
All Schools











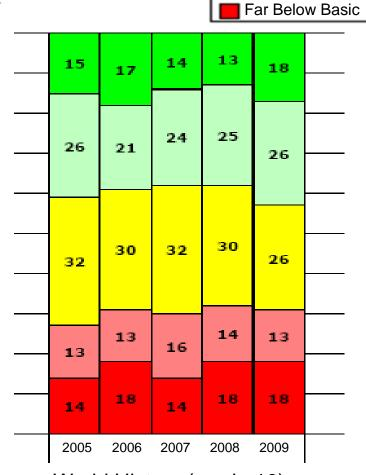


Grades 2-7 and End-of-Course





California Standards Test



Advanced

Proficient Basic


Below Basic

Percentage of Students in Each Performance Level Year

History (grades 8, 11, & EOC)

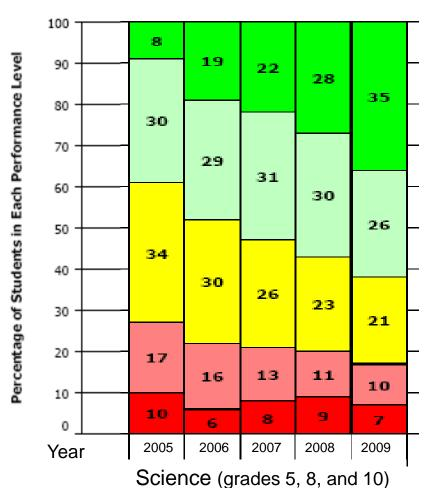
World History (grade 10)

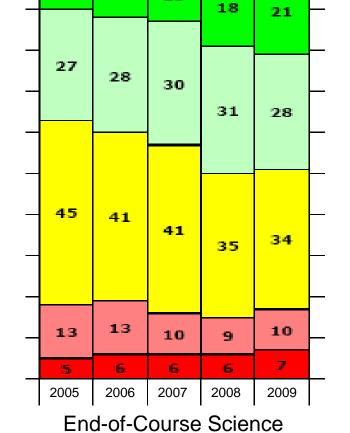




California Standards Test







13

9

12



ORANGE UNIFIED SCHOOL DISTRICT

State Accountability: Academic Performance Index (API)

GOAL: All schools and districts will achieve the statewide performance target of 800 or above.



STATE ACCOUNTABILITY: API

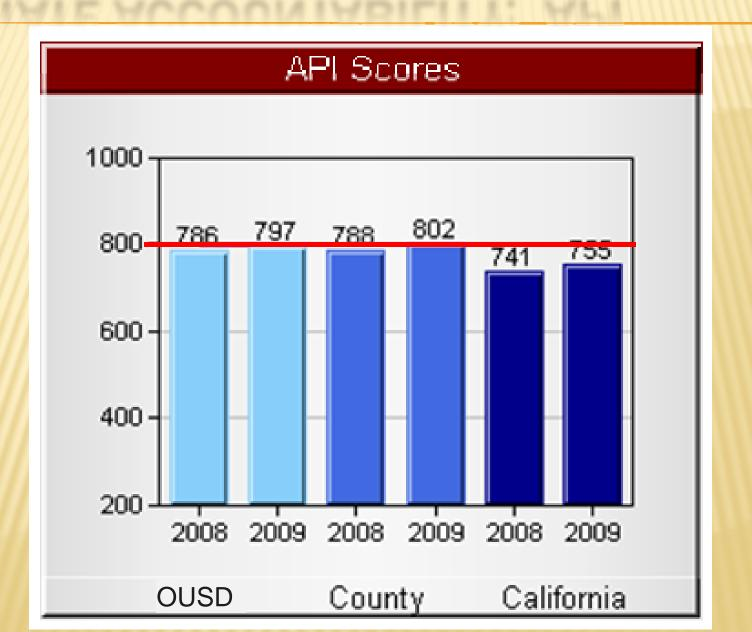
What is the API?

What does the API indicate?

 Based on student performance on statewide assessments across multiple subject areas

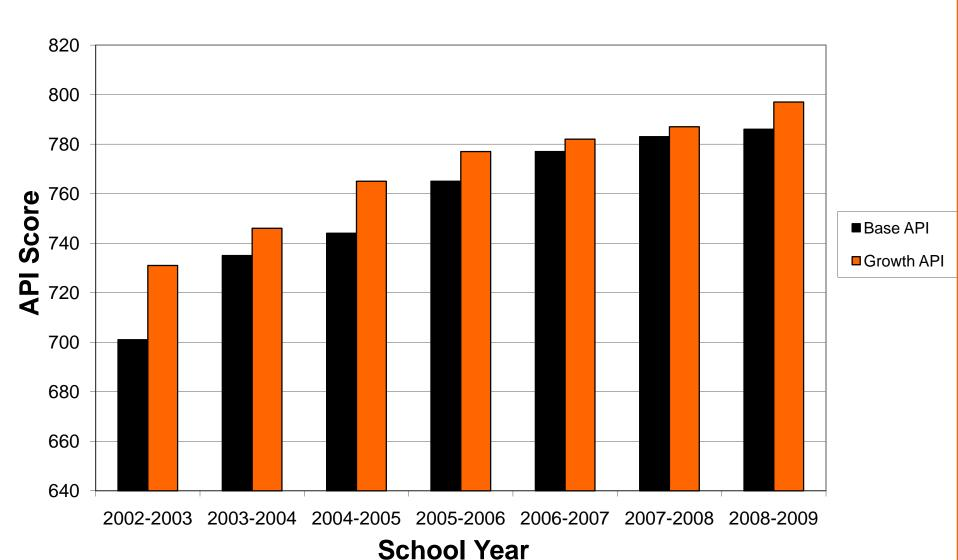


STATE ACCOUNTABILITY: API





Orange Unified School District API Scores





SCHOOLS ABOVE 900

Schools Above 900	2009 API Score
Chapman Hills Elementary	930
Nohl Canyon Elementary	930
Panorama Elementary	927
Serrano Elementary	914
Villa Park Elementary	908
Anaheim Hills Elementary	902



SCHOOLS ABOVE 800

Schools Above 800	2009 API Score
Running Springs	899
Crescent Elem.	897
Crescent Intermediate	895
McPherson Magnet	895
Linda Vista Elem.	890
Imperial Elem.	884

Schools Above 800	2009 API Score
Canyon Rim Elem.	870
Silverado Elem.	847
Cerro Villa Middle	833
La Veta Elementary	826
Olive Elementary	826
Canyon High	821



NOTEWORTHY PERFORMANCES-API

Top Three Schools that made Significant API Growth include:

- Crescent
 Elementary (+63)
- FairhavenElementary (+56)
- Sycamore
 Elementary (+49)

Twenty-three (23) schools met their API Growth Targets.

Twenty-seven (27) schools demonstrated growth.

Canyon Hills* gained 83 points.



TITLE I SCHOOLS DEMONSTRATE GROWTH

Title I Schools	2009 Actual Growth
Fairhaven	+56
Elementary	(721)
Sycamore	+49
Elementary	(741)
Esplanade	+34
Elementary	(777)

Title I Schools	2009 Actual Growth
Portola Middle	+32 (727)
Handy Elementary	+25 (733)
Orange High	+6 (686)
California Elementary	+2 (788)

WHAT ARE WE DOING TO MEET API?

Lesson Design

Checking for Understanding

Response to Intervention



ORANGE UNIFIED SCHOOL DISTRICT

Federal Accountability: Adequate Yearly Progress (AYP)

GOAL: 100% of all students tested will be proficient in English-Language Arts and Mathematics by 2014.



FEDERAL ACCOUNTABILITY: AYP

What is AYP?

How is AYP determined?

What is the consequence of missing AYP?



ADEQUATE YEARLY PROGRESS

There is one way to make AYP.

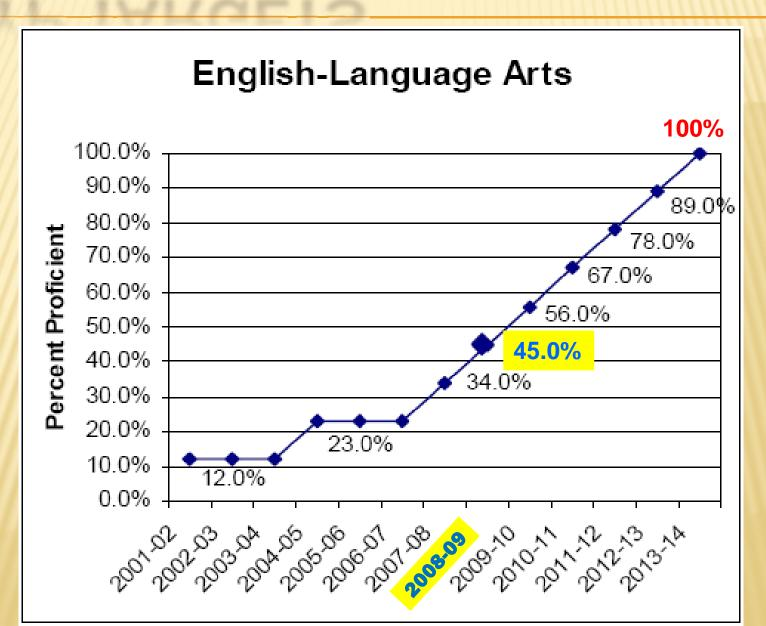
All subgroups meet all targets.

There are up to 46 different ways for a school or District to miss AYP.

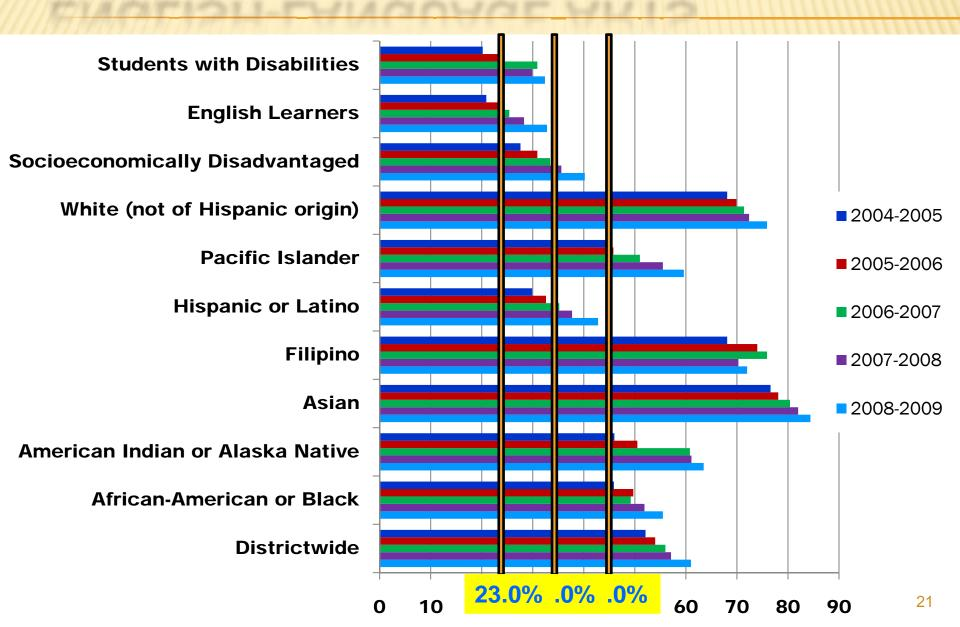
- Participation Rate up to 11 subgroups in English-Language Arts and up to 11 subgroups in Math for a total of 22 ways
- Percent Proficient up to 11 subgroups in English-Language Arts and up to 11 subgroups in Math for a total of 22 ways
- <u>API</u> (additional indicator for AYP)
- Graduation Rate at the high school level



AYP TARGETS

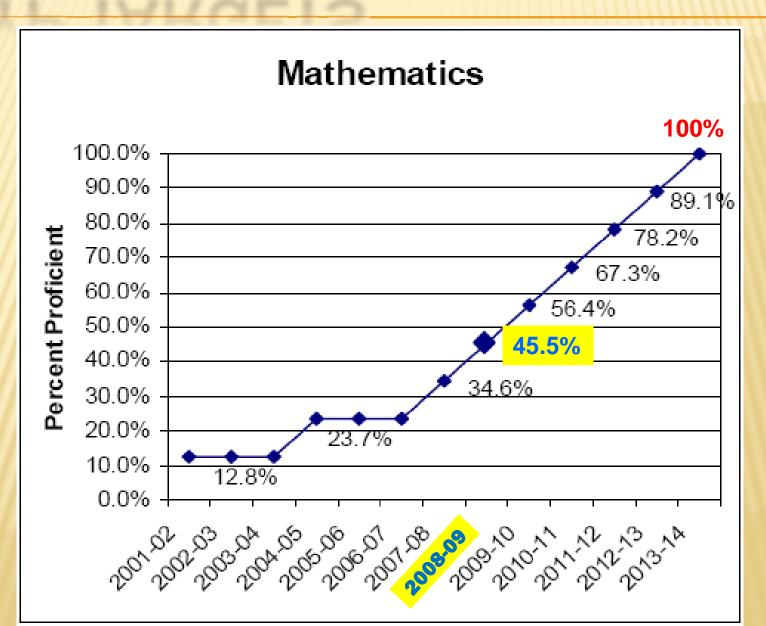


ENGLISH-LANGUAGE ARTS

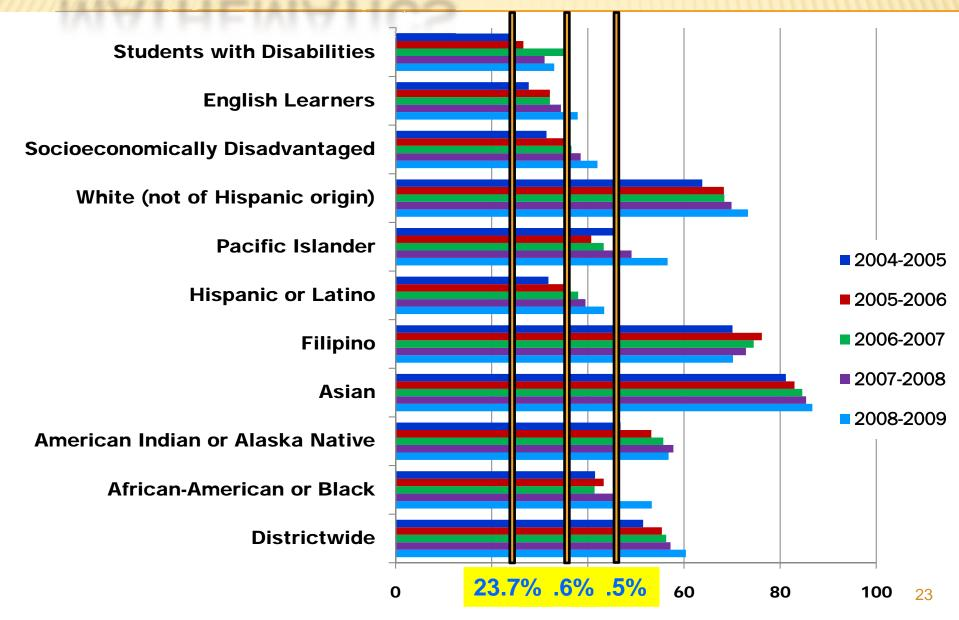




AYP TARGETS



MATHEMATICS





ADEQUATE YEARLY PROGRESS SUMMARY

OUSD met 32 of 40 AYP Criteria

- Did not make AYP for 2 years in a row
- In Program Improvement Year 1

25 schools made AYP

17 schools did not make AYP

TITLE I SCHOOLS MEETING AYP

- California Elementary
- Fairhaven Elementary
- Handy Elementary
- Sycamore Elementary
- Portola Middle

WHAT DOES PROGRAM IMPROVEMENT MEAN FOR THE DISTRICT?

We Must:

- Notify all Parents
- Administer the Academic Program Survey
- Complete a Number of Assessments
- Rewrite our Local Education Agency Plan
- Reserve 10% of Title I funds for Professional Development

Preparing to administer the Academic Program Survey

Preparing to rewrite our LEA plan to address our target areas

Targeting our subgroups

Last year:

- Began High School English Language
 Development (ELD) Program
- Set Reclassification Goal
- Updated ELD Course Outlines

Last year (cont'd):

- Continued Guided Language Acquisition Design (GLAD) Training
- Developed Student Placement Matrix

This year:

- Providing Staff Development—ELD High School Program (EDGE)
- Revising Secondary SDAIE Social Studies Course Outlines

This year (cont'd):

- Providing Training for New Principals
- Blackboard Sites Now Available
- Integrating Thinking Maps into ELD Instruction

Students with Disabilities:

- Reinforce Standards-Based Instruction
- Require Quarterly Reporting of Student Progress
- Provide Podcast Training
- Update Special Education Course Outlines

CONCLUSIONS

The District has shown improved academic achievement over the course of the last five years.

- API-Steady movement of students to higher performance levels
- AYP-Increased the number of students performing at the Proficient level or above

We will continue to focus on improved academic outcomes for all students.